

M12 FEMALE 90°

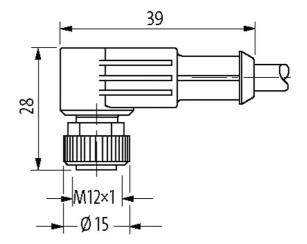
PVC 4X0.34 YELLOW, UL/CSA 15m

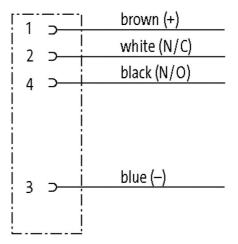
Female 90° M12, 4-pole Art-No. 7005 - M12 Lite - (plastic hexagonal screw) on request with cable sleeves Plastic housings with good resistance against chemicals and oils. The resistance to aggressive media should be individually tested for your application. Further details on request. Further cable lengths on request.

Link to Product

Illustration







Product may differ from Image

Approvals

The information in this brochure has been compiled with the utmost care. Liability for the correctness completeness and topicality of the information is restricted to gross negligence. Version: 07/21

Murrelektronik GmbH | Falkenstraße 3 | 71570 Oppenweiler | Fon +49 (71 91) 47-0 | Fax +49 (71 91) 47-491000 | shop@murrelektronik.de | shop.murrelektronik.de





* only for products with UL/CSA approved cable

cCSAus

F	0	r	m

Form		
Form	12341	
Technical Data		
Operating voltage	max. 250 V AC/DC	
Operating voltage (only UL listed)	max. 30 V AC/DC	
Operating current per contact	max. 4 A	
Rated surge voltage	2.5 kV	
Material group	IEC 60664-1, category I	
Coding	A-coded	
Locking of ports	Screw thread (M12×1 mm) recommended torque 0.6 Nm, self-securing	
Compression gland	M12 (SW13)	
Protection	IP65, IP66K, IP67 inserted and tightened (EN 60529)	
Locking material	Zinc die casting, matte nickel plated	
Material	PUR	
suitable for corrugated tube (internal \emptyset)	10 mm	
General data		
Standards	DIN EN 61076-2-101 (M12)	
Mounting method	inserted, tightened	
Material (contact)	Copper alloy	
Material (contact surface)	Au	
Material (gasket)	FKM	
Pollution Degree	3	
Stripping length (jacket)	20 mm	
Temperature range	-25+85 °C, depending on cable quality	
Cables		
No./diameter of wires	4× 0.34 mm ²	
Wire isolation	PVC (br, wh, bl, bk)	
Material (jacket)	PVC (UL/CSA)	
Outer Ø	5.0 mm ±5%	
Bend radius (moving)	10× outer Ø	
Temperature range (fixed)	-30+80 °C	
Temperature range (mobile)	-5+80 °C	
Cable identification	014	
Cable Type	1 (PVC)	
Approval (cable)	UL (AWM-Style 2464/1731), CSA	
Cable weight [g/m]	40,70	
Material (wire)	Cu wire, bare	
Resistor (core)	max. 60 Ω/km (20 °C)	
Single wire Ø (core)	0.15 mm	
Construction (core)	19× 0.15 mm (multi-strand wire class 5)	
Diameter (core)	4× 0.34 mm ²	
AWG	similar to AWG 22	
Material (wire isolation)	PVC	
Material property (wire isolation)	CFC-, cadmium-, silicone- and lead-free	
Shore hardness (wire isolation)	45 ±5 D	
Wire-Ø incl. isolation	1.25 mm ±5%	
Color/numbering of wires	br, bk, bl, wh	

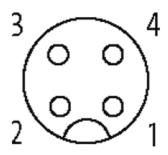
The information in this brochure has been compiled with the utmost care. Liability for the correctness completeness and topicality of the information is restricted to gross negligence. Version: 07/21

Murrelektronik GmbH | Falkenstraße 3 | 71570 Oppenweiler | Fon +49 (71 91) 47-0 | Fax +49 (71 91) 47-491000 | shop@murrelektronik.de | shop.murrelektronik.de



Stranding combination	4 wires twisted
Shield	no
Material (jacket)	PVC
Material property (jacket)	CFC-, cadmium-, silicone- and lead-free
Shore hardness (jacket)	85 ±5 A
Outer-Ø (jacket)	5.0 mm ±5%
Color (jacket)	yellow
chemical resistance	good resistance to oil, gasoline and chemicals
thermal resistance	flame retardant UL 1581 VW1 / CSA FT1
Nominal voltage	UL 300 V AC
Test voltage	2000 V AC
Current load capacity	to DIN VDE 0298-4
Temperature range (fixed)	-30+80 °C
Temperature range (mobile)	-5+80 °C
Bend radius (fixed)	5× outer Ø
Bend radius (moving)	10× outer Ø
Jacket Color	yellow
Commercial data	
country of origin	DE
customs tariff number	85444290
EAN	4048879207614
eClass	27279218
Packaging unit	1
Sketch	

Female



Product may differ from Image

The information in this brochure has been compiled with the utmost care. Liability for the correctness completeness and topicality of the information is restricted to gross negligence. Version: 07/21

Murrelektronik GmbH | Falkenstraße 3 | 71570 Oppenweiler | Fon +49 (71 91) 47-0 | Fax +49 (71 91) 47-491000 | shop@murrelektronik.de | shop.murrelektronik.de